# STEFAN CEL MARE UNIVERSITY OF SUCEAVA

# Journal Food and Environment Safety of the Suceava University

# FOOD ENGINEERING

Volume X, Issue 4 15 December 2011

Available online http://www.fia.usv.ro/fiajournal

**(C)** 

Publised by University Publishing House of Suceava

EDITOR-IN-CHIEF:					
Sonia GUTT Ştefan cel Mare University of Suceava, Romania					
EDITORIAL BOARD					
Petru ALEXE	Dunărea de Jos University of Galați, Romania				
Thiery ABRAHAM	Enzymes & Derivates, Bruxelles, Belgium				
Marcel AVRĂMIUC	Ştefan cel Mare University of Suceava, Romania				
Şerif BALDIRAN	Amasya University, Amasya, Turkey				
Marija BODROŽA-SOLAROV	University Novi Sad, Institute for Food Technology, Serbia				
Cristina-Gabriela CONSTANTINESCU (POP)	Ştefan cel Mare University of Suceava, Romania				
Dirk FLOTTMAN	Technical University of Aalen, Germany				
José Antonio GABALDÓN HERNÁNDEZ	Catholic University of Murcia (UCAM), National Technological Centre of the Canning and Food Industry (CTC) Molina de Segura (MURCIA), Spain				
Georg GUTT	Ştefan cel Mare University of Suceava, Romania				
Cristina-Elena HREŢCANU	Ştefan cel Mare University of Suceava, Romania				
Ștefania IORDACHE	Valahia University of Târgoviște, Romania				
Heinz – Dieter ISENGARD	Hohenheim University, Germany				
Süleyman KALELI	Süleyman Demirel University, Isparta, Turkey				
Nijole KAZLAUSKIENE	Institute of Ecology of Nature Research Center, Vilnius, Lithuania				
Norbert KREUZINGER	Vienna University of Technology, Institute for Water Quality, Resources and Waste Management, Austria				
Angel MARTINEZ SANMARTIN	Centro Tecnológico Nacional de la Conserva y Alimentación, Murcia, Spain				
Feiza MEMET	Maritime University of Constanța, Romania				
Christian NEUSUSS	Technical University of Aalen, Germany				
Regina PROSKUVIENE	Vilnius Pedagogical University, Lithuania				
Alice ROŞU	Ştefan cel Mare University of Suceava, Romania				
Rodica ROTAR	Ştefan cel Mare University of Suceava, Romania				
Osman Kamil SAG	Piri Reis Maritime University, Istanbul, Turkey				
Jurgen SCHRAM	Krefeld University, Germany				
Rodica STURZA	Technical University of Moldova, Chisinau - Republic of Moldavia				
Yarema TEVTUL	Yuriy Fedkovych Chernivtsi National University, Ukraine				
Gagik TOROSYAN	State Engineering University of Yerevan, Armenia				
Charles E. WALKER	Kansas State University, U.S.A.				
Igor WINKLER	Yuriy Fedkovych Chernivtsi National University, Ukraine				
Gheorghe ZGHEREA	Dunărea de Jos University of Galați, Romania				

# AIMS AND SCOPE

The scientific journal *Food and Environment Safety* is a quarterly publication (4 issues per year) of the Faculty of Food Engineering, Ştefan cel Mare University of Suceava, Romania, that is indexed in the International Databases: Index Copernicus Journals Master List, Ulrich's and Chemical Abstract (CAS). Also, it is acknowledged B+ by the main Romanian funding organization for university and postgraduate research programmes - National University Research Council (CNCSIS).

The purpose of *Food and Environment Safety* journal is to provide a means of rapid publication for significant contributions to the improvement and diversification of specific activities in the field of food engineering, food and environment safety, biotechnologies, chemical engineering, biosensors, agriculture and applied sciences as well. Moreover, the journal assures promotion of research results in the field of food production and, from the nutritional and toxicological point of view, it underlines the importance of applying the best analyzing and control methods for consumer's protection, food technologies, industrial biotechnologies and environment protection as well to increase life quality.

Food Engineering Faculty journal has been published since 2000 like *Analele Universitatii Stefan cel Mare Suceava, Sectiunea Colegiul Tehnic (ISSN 1583-2295)*. Between 2002 and 2004 the journal was published biannually like *Analele Universitatii Stefan cel Mare Suceava, Sectiunea Inginerie Alimentara* (ISSN 1583-2295), then from 2005 till 2009, it was issued biannually like *ANNALS of Suceava University - Food Engineering* (ISSN 1842-4597), indexed in Index Copernicus data base and acknowledged by the National University Research Council (CNCSIS), Romania. In 2010, the Food Engineering Faculty journal changed its name in *Food and Environment Safety* (ISSN 2068 - 6609).

The cover of the journal was made by Niculai Moroşan.

Available online: <a href="http://www.fia.usv.ro/fiajournal">http://www.fia.usv.ro/fiajournal</a>
Address for submission, e-mail fiajournal@fia.usv.ro

## **CIP description of National Library**

The scientific journal *Food and Environment Safety* (ISSN 2068 – 6609) is published by University Publishing House of Suceava, Romania.

Postala address of the University Publishing House of Suceava:

Stefan cel Mare University, Suceava, Universitatii str. No. 13, 720229, Suceava, Romania

www.usv.ro, http://www.usv.ro/index.php/ro/1/Editura%20USV/238/3/15

Tel: +40 230 216 147, Fax: +40 0230 520 080

#### **Editorial contact information:**

Faculty of Food Engineering, Stefan cel Mare University, Suceava, Universitatii str., No. 13, 720229, Suceava, Romania.

Phone/Fax: +40 230 520267, <u>www.fia.usv.ro</u>

Editor-in-Chief: Prof. Ph.D,Eng. Sonia GUTT, gutts@fia.usv.ro

Assoc. Prof. Ph.D, Eng. Gabriela CONSTANTINESCU (POP), gabriela.constantinescu@fia.usv.ro

Assoc. Prof. Ph.D Cristina HRETCANU, cristina.hretcanu@fia.usv.ro

Copyright © University Publishing House of Suceava. All right reserved

# **CONTENTS:**

1.	PHOTOCATALYTIC REDUCTION OF METHYLENE BLUE ON THE HETERO- STRUCTURAL MATERIALS BASED ON TITANIUM DIOXIDE WITH BISQINO- CYANINE PIGMENT Igor KOBASA, Nataliya HUSYAK, Sonia GUTT	7
2.	VISCOELASTICAL BEHAVIOUR OF SOME FOOD MATERIALS FROM THE SPANISH MARKET Mircea-Adrian OROIAN, Isabel ESCRICHE, Gheorghe GUTT	13
3.	GERODIETIC MEAT PRODUCTS TECHNOLOGY ENRICHED WITH CALCIUM AND PHOSPHORUS PESHUK L.V., BUDNYK N.V., HALENKO O.O.	18
4.	SULFUR DIOXSIDE UTILIZATION BY THE TREATMENT OF PYRITE-CHALCOPYRITE SULFIDE CONSENTRATES, COMBINING MECHANICAL AND METALLOTHERMIC PROCESSES V. MARTIROSYAN, T. AGHAMYAN, M. SASUNTSYAN, A. AJVAZYAN, A.ZAPROSYAN	24
5.	PHOTOCATALYTIC DEGRADATION OF METHYLENE BLUE ON NANO- STRUCTURED COMPOSITES BASED ON TIO2-BI2O3 Igor KOBASA	30
6.	INVESTIGATION OF SOY ISOFLAVONES DISTRIBUTION DURING THE SOY BEEN PROCESSING Tamara T.NOSENKO, Olena S. MAKSIMOVA	36
7.	NEW MATERIALS FOR PHOTOCATALYTIC PURIFICATION OF AIR – A REVIEW Violeta VASILACHE, Catalin POPA, Traian VASILACHE	42
8.	MODELING OF THE THERMO-PHYSICAL PROPERTIES OF AQUEOUS SU- CROSE SOLUTIONS II. BOILING POINT, SPECIFIC HEAT CAPACITY AND THERMAL CONDUCTIVITY Andrei I. SIMION, Cristina G. GRIGORAŞ, Lăcrămioara RUSU, Adriana DABIJA	49
9.	HIGHLIGHTING GENETIC PROGRESS IN IMPROVING WINTER RYE Ioan GONTARIU, Constantin DROBOTĂ, Marinela CURELEŢ	57
10.	STUDIES REGARDING THE ALKALINE AND ALKALINE- PEROXIDIC PRETREATMENT INFLUENCE UPON THE REDUCING SUGARS QUANTITY OBTAINED FROM THE WHEAT STRAWS  Eufrozina ALBU (NIGA), Alina-Mihaela PŞIBILSCHI	65
11.	RESIDUAL CHLORINE IN WATER SUPPLY SYSTEMS Sonia GUTT (AMARIEI), Mihaela COJOCARIU	71

12.	INFLUENCE OF WHEAT FLOUR DOUGH HYDRATION LEVELS ON GAS PRODUCTION DURING DOUGH FERMENTATION AND BREAD QUALITY Georgiana G. CODINĂ, Silvia MIRONEASA, Daniela V.VOICA	79
13.	EFFECT OF ADDITION OF CORN FLAKES ON RHEOLOGICAL BEHAVIOR OF SOME YOGURT Cristina DAMIAN, Mircea-Adrian OROIAN, Andreea ŞMADICI	84
14.	ADVANCED CHARACTERIZATION METHODS FOR NICKEL AND ZINC- NICKEL ALLOY LAYERS ELECTROCHEMICALLY DEPOSITED Violeta VASILACHE	89
15.	EFFECT OF STORAGE ON ASCORBIC ACID CONTENT OF SOME FRUIT JUICES Nicolae CARPIUC, Ana LEAHU, Ecaterina CURALEŢ, Cristina DAMIAN	95
16.	THE VARIATION OF THE ACID ASCORBIC CONTENT IN CYNOSBATI FRUCTUS INFLUENCED BY STATIONARY FACTORS Sorina ROPCIUC, Ion TĂNASE, Iuliana CREȚESCU, Giancarla VELICEVICI	100
17.	MULTIVARIATE ANALYSIS IN ASSESSMENT RELATIONSHIPS BETWEEN MILK CHARACTERISTICS INFLUENCED BY THE SEASONAL VARIATIONS Silvia MIRONEASA, Georgiana Gabriela CODINĂ	104
18.	THE CONTENT OF CAROTENOID PIGMENTS IN ROSA CANINA L. FRUIT Sorina ROPCIUC	108
19.	STUDY REGARDING THE POSSIBILITIES TO OBTAIN FUNCTIONAL FOOD FROM WHEAT FLOUR: BREAD WITH EXOGENOUS BUCKWHEAT ADDITION Gabriela CONSTANTINESCU (POP), Adriana DABIJA, Amelia BUCULEI	112
20.	THE ACTIVITY OF α-AMYLASE AND PEROXIDASE DURING GERMINATION OF SOME MAIZE CARYOPSES WITH DIFFERENT VIABILITIES Marcel AVRAMIUC	118
21.	<b>Author instructions</b>	124
22.	List of Referees	129
23.	Subscription information	133

# GERODIETIC MEAT PRODUCTS TECHNOLOGY ENRICHED WITH CALCIUM AND PHOSPHORUS

PESHUK L.V.<sup>1</sup>, BUDNYK N.V.<sup>2</sup>, \*HALENKO O.O.<sup>1</sup>

<sup>1</sup>National University of Food Technologies, 68, Volodymyrska Str., Kyiv, 01601, Ukraine <sup>2</sup> Poltava University of Economics and Trade, 3, Kovala Str., Poltava, 36014, Ukraine \*Corresponding author Received 22 June 2011, accepted 25 August 2011

**Abstract:** The latest designs of national and foreign gerodietic products were analyzed. Developed a technology of sausage products with bone paste. Examined a microstructure of model sausage meat with different content of bone paste. Determined the optimal share of bone paste in sausages.

**Keywords:** meat, bone paste, rapana seashell, quail eggshell, mussel shell, receipt, boiled sausage, gerodietic nutrition.

## 1. Introduction

At the end of the twentieth and the beginning of twenty first centuries the scientists of economically developed countries and countries that are developing became interested in gerontology (the study of the aging processes and factors which determine life expectancy of the people of advanced age, in particular the problem of nutrition in old age).

25% of citizens of Ukraine are pensioners, and 20% are more than 50 years old. Ukraine is on the eleventh place in the world among the countries with the share of citizens older than 65 years (Belarus - 23 place, Russia - 27). Statistics shows that the percentage of people of advanced age in Ukraine is 20.5%. The Institute of Gerontology of the Academy of Medical Science of Ukraine predicts that in 2015 it will be 22%, in 2026 - 26%, 2050 - 38% [1].

Main factors which cause fast ageing are:

 social: low level of income; lack of knowledge about basic characteristics of food products; insufficient level of

- medical aid; low level of social protection of citizens, and chronic stress;
- ecological: contamination of water, soil, air, and food products;
- incorrect way of life: bad habits; defective nutrition; insufficient afferent activity; incorrect work and rest regime;
- infections.

Typical Ukrainian in average consumes 20% less products that are prescribed in living wage, and 40% less than it was in 90<sup>th</sup>, the most unfavourable years of perestroika.

Conducted investigations in Ukraine [1, 2] show that daily ration of different groups of people consists of comparatively chip high carbohydrate products (bread, macaroni products, potatoes), as a result organism lacks essential micro and macroelements, polyunsaturated fat acids, anti-oxidizing vitamins (A, C, E).

There are two ways of solving the problem. First, using biologically active additives in food. Second, enrichment of traditional food products in order to raise the level of vitamins, macro and microelement content to current physiological needs of people, this will make possible to correct micronutrient deficit [3, 4, 5].

Production of gerodietic products is essential in some aspects: wide application of gerodietic products in a diet of advanced age people, elderly people, and long-lived people will help to correct defects of nutrition. The usage of gerontological products is very essential in a domain of medical nutrition not only for this group of people, but also for younger age groups as preventive measures for premature ageing. Citation [1, 6] shows that in spite of multiple researches on creating of high nutrition and biological value products, their assortment is insignificant.

The pioneers in creating of balanced gerodietic products are: Antipova L.V., Bohatyriov A.N., Kozlovska S.H., Zaytsev A.N., Kasianov H.I., Samsonova M.A., Hrihorov Y.H., Povorozniuk V.V., Chebotariev D.F., Nechayev A.P., Lipatov N.N., Pokrovskiy A.A., Skurykhin K.M., Uholiev A.M, Ustynova A.V., Kharytonov V.D., Shazzo R.I. etc.

The urgent problem of present time is a deficiency of calcium in daily ration that is why different scientists are looking for ways to enrich food products with calcium. Leading scientists of dairy industry in Ukraine [Petrov A. N., Kovalenko N.K., Sharakhmatova T.E., 2001] developed a set of dairy gerodietic products which are not represented on market. The absence of these products is stipulated by a short expiration term (36 and 72 hours for milk and fermented milk drinks «Героклат» and «Лактогеровіт»); low profitability of production; low income of elderly people in Ukraine; absence of state policy in a sphere of gerodietic nutrition. There was created [Didukh N.A., 2008] a set of nonfermented and fermented gerodietic drinks (milk, kefir, sour milk, acidophilus milk) on milk and grain milk base, sour milk cheese and gerodietic sour cream.

To enrich macaroni products with calcium scientists [Koriachkina S. Ya., Osypova H. A., 2002] conducted a research on some components of a paste: gluconate, lactate, calcium carbonate and powder of eggshell.

Russian scientists [Savenkova T. V., Blahodatskikh V. E., Dukhu T. A., Shcherbakova N. A., Bashkirov O. I., 2009] with the help of computer modeling developed a technology of a pastry «Бисквитное» with a curd soufflé for gerodietic nutrition, and cookie on a base of functional additives [Tumanova A., 2006], specifically: kelp, calcium alginate, pectin and microcrystalline cellulose. New assortment of sweet products differs from traditional products with a high content of fibre foods and vital mineral materials, iodine and calcium.

Meat is perspective in production of gerodietic products, as much as this is the main source of protein for human's organism. Experts [Shypulyn V. I., Akhtemshyna A. D., Nekrasova N.N., 2009] developed a technology of production of meat foods using protein preparations based on whey.

All-Union Research Institute of Meat Industry (Moscow) developed mineral biologically active organic additive made of horns of a reindeer, which should be added into boiled sausage products in order to enrich them with iodine and calcium. However preparation is not widely used due to the insufficient amount of raw materials used for its production.

We are conducting researches on a possibility of using mineral additives made of mussel shells, rapana shells, and quail eggshells in a production of gerodietic products, specifically boiled sausages.

To enrich meat foods scientists [Faivyshevskiy M. L., 1998; Khabryna K. E., 1999; Ustynova A. V., 2000] suggest using natural sources of calcium: bone marrow meal, algin acid salt, bone paste.

The source of bioorganic calcium compounds is dietary bone, which is gathered on meat processing plants and is not used for nutrition as a source of calcium. Beliayev M.I., Cherevka O.I., Faivishevskiy M.L., Honcharov H.I., Vinokurova H.A. investigated a technology of extraction of protein, fat, bone marrow

and obtaining of meat out of bone stuff. In 2004 Holovko M.P. developed a method of processing a semi-finished product out of dietary bone of the cattle. This semi-finished product may be used for production of ground meat products enriched with bioorganic calcium compounds.

The food industry of Japan more than 20 years is using different methods of production of meat foods enriched with calcium by adding grounded animal bones into cutlet mince, schnizels, and sausage products. The food industry of USA conducts researches on creating of a protein mineral additive made of bone and bone leavings. In United Kingdom dietary bone is processed by Johnson-Faudler method to obtain food fat, soluble protein and food phosphate [7,8].

# 2. Experimental

When developing a technology of sausage products using bone additives, it is essential to identify its structure, structural changes of model sausage meat and final sausage products. The usage of the precise chemical, physicochemical, histological and biochemical methods allows to obtain information about quality of meat foods. Microstructural researches make it possible to analyze not only the integral structure of product, but also changes which occur in separate components of the objects under investigation, it also helps to differentiate peculiarities of different tissue and cellular structures. That is why the aim of our investigation was to study the possibilities using the paste obtained by hydrothermal hydrolysis of bones technology of boiled sausages, investigating microstructure of model sausage meat and final sausage products [9].

For production of sausages the receipt of boiled sausage «Столова» is used in accordance with  $\square$ CTV 4436:2005. In created receipts we substituted 5 to 20% of  $1^{st}$  sort beef with a dietary bone paste. The

modeling of receipt components and its percentage was made with a help of a computer program BIO.2.

After the analysis of different kinds of receipts it was stated that the increase of amount of bone paste will not balance the amino-accids and mineral components of a product, and the minimal amount will not balance calcium and phosphorus. By modeling the maximum value of the coefficient of utilitarity of amino-accids and the ratio of protein : fat : mineral elements, we have chosen 4 receipts of sausage meat for boiled sausages (table 1). We have determined that it is not practical to use more than 40% of beef in meat products, because the cost increases, the product becames more tough and the level of digestion decreases. The concentration of beef less than 35% does not balance aminoaccid components. Thus the most optimal content of bone paste is 10%.

Table 1
Receipts of boiled sausages with different
content of bone paste

	F						
Component	The amount of bone paste, %						
	Stolova	5	10	15	20		
1 <sup>st</sup> sort beef	49	44	39	34	29		
Mild fat pork	50	50	50	50	50		
Dried milk	1	1	1	1	1		
Bone paste	-	5	10	15	20		

The next stage was to investigate the microstructure of sausages with different amount of the bone paste. The investigation of biological tissues is more specific in comparison to native tissues, because we investigate the tissues that underwent mechanical and thermal processing [3, 5].

For histological investigations the samples of sausage products with dimensions 10x5x4 mm. and model sausage meat were fixed in 2.5% of gluteraldehyde on phosphate buffer (pH-7.4), samples were content for 24 hours in 4°C. Then pieces were washed in phosphate buffer (pH - 7.3) for two hours. After this they were immersed into osmium fixator (G.M.Millonig [6]) for additional fixation

for two hours. Then the pieces of tissue are washed in 0,1M of phosphate buffer (pH -7.3) for one hour. The next stage is to dehydrate the tissues in spirits of different strength (50%, 70%, 80%, 90% and the absolute spirit for 10 min. in each), then goes the mixture of spirit and acetone (3:1, 2:1, 1:1, 1:2, 1:3 – 15 min. each). After the samples are washed, they are processed under Laft method [6], and pouredwith Epon - 812. The cuts were made on ultramicrotome УМТП-7 by microtoming. Before colouring, the objectplate with the cut was kept in thermostat in 45-50°C for better fixation on the objectplate. For colouring was used the 0.1% mixture of toluidine blue. Morphometric analysis was done with the light optical microscope "MBI-15".

## 3. Results and Discussion

Conducted histological investigations made it possible to determine the next microstructure rates of model sausage meat and finished sausage products. Histocuts of the samples of model sausage meat (figure 1) are small-grained and uniform (2) with big vacuoles (4), which are filled with fat, they are bright coloured, because fat was partially dissolved in the process of washing in spirit mixtures, but not in all the samples. Sausage meat contained connecting tissues, (3) where muscular fibres can be find (1), this makes possible to determine the components of sausage meat (figure 1).

Histocuts of finished sausages (figure 2) contained coagulation layer (1), increase of vacuoles size (2), homogenous mass of glutin - the product of thermal disintegration of collagen of the connecting tissue (3), which is less sensitive to histological dyes (figure 2).

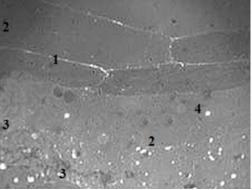


Figure 1. Microstructure of sausage meat (sample 15x40)

In figures 3 and 4 are presented the images of histocuts of sausage meat and final sausages with 5% of bone paste. In the figure an insignificant increase of size of vacuoles and individual inclusions of evenly placed particles of bone paste can be seen.

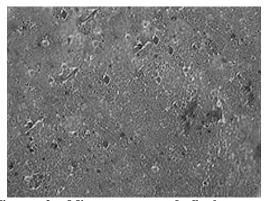


Figure 2. Microstructure of final sausage (sample 15x40)

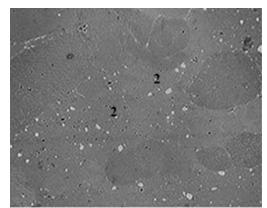


Figure 3. Microstructure of sausage meat with 5% of bone paste (15x40)




Figure 4. Microstructure of final sausage with 5% of bone paste (15x40)

Meat sausage which contained 10% of bone paste (figure 5) has small-grained uniform structure with evenly placed particles of the bone paste and vacuoles, which are less vivid than in previous sample. Final sausages have compressed coagulation layer, the fat is evenly distributed in vacuoles and in uniform protein mass (figure 6). Organoleptic rates show that this sausage is juicier, has elastic consistence, is palatable, without aftertaste of bone paste. Sausage meat with 15 and 20% of bone paste has soft structure with big vacuoles filled with fat (figures 7, 9).




Figure 5. Microstructure of sausage meat with 10% of bone paste (15x40)


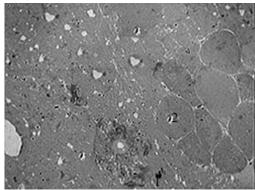


Figure 6. Microstructure of final sausage with 10% of bone paste (15x40)



**Figure 7.** Microstructure of sausage meat with 15% of bone paste (15x40)

Data on figures 7, 9 shows considerable amount of intact connecting tissue (1), which increase the amount of bone paste particles. Organoleptic rates show that this sausage is soft, has specific aftertaste and watery consistency. The microstructure of finished sausage products has powdery structure and big amount of unstabilized fat and vacuoles (figures 8,10). Thusly the change of the ratio of muscular and connecting proteins and adding big amount of paste to increase amount of fat causes deterioration of the quality of final sausage products [7].

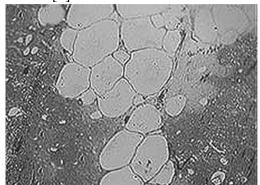


Figure 8. Microstructure of finished meat with 15% of bone paste (15x40)

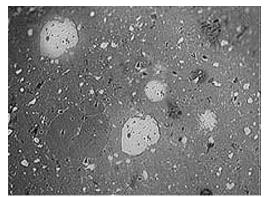


Figure 9. Microstructure of sausage meat with 20% of bone paste (15x40)




Figure 10. Microstructure of finished sausage with 20% of bone paste (15x40)

## 4. Conclusion.

The results of previous physicochemical and organoleptic investigations showed that bone paste can be used in the food industry. The investigation of the microstructure of sausage meat and final boiled sausages produced using model receipts, shows that addition more than 15% of bone paste to the content of the product results in powdery structure of finished sausages.

It is proved that the optimal amount of the bone paste in finished product is 10%.

## 5. References

- [1]. The current state of problems gerodietic in Ukraine / YG Grigorov et al. / Bulletin of Medical Sciences of Ukraine 2005. №3 P. 77-89.
- [2]. Hygienic assessment of actual nutrition and mikrostrukcher of workers of industrial enterprises of Dnepropetrovsk and ways of their correction /
- [3]. NM Denisenko, VE Sugar, SA Marmer et al. // "Hygienic science and practice at the turn of the

- century." Proceedings of XIV Congress of Hygienists Ukraine. Vol II. Dnepropetrovsk: Art-Press. 2004. P.376-379.
- [4]. Pilate TL Sharing the principle of building a healthy nutrition Diet / / Proceedings of VII All-Russian Congress of "Health nutrition of the population of Russia." Moscow: 12-14 November 2003. Vol.2. P.407-409.
- [5]. Yakovlev S. strengthening of health and prevention funds aging natural origin .- SPb.: Dylya, 2006 328 p.
- [6]. Kasyanov GI, Zaporozhye AA, Kovtun TV. The realization of the food feasibility study of new solutions in technology product of gerodietic destination: Problems of aging 2010 № 1 P. 99.
- [7]. Biochemical identification of meat species Ed by Patterson R L s, Elsevier Applied Science Publishers, London, 1985
- [8]. Horn D. Zum Nachweis pflanzhcher Eiweisszubereitungen in Fleischerzeugmssen mil histilogischen Untersuchunssverfahren Fleischwirtsch, 1987.
- [9]. Hvulya S.I. Ability histology in determining the quality and composition meat product / SI Wave / Technology of meat. 1996. № 5 P. 6-7.